

Q

Forums

Dow nloads Autolt Resources ▼

Wiki

Bug Tracker

Guides

Chatbox

More ▼

★ Home > Autolt v3 > Autolt Help and Support > ✓ Mark site as read New Content More ▼ Autolt General Help and Support > Key to insert text into SciTE



Key to insert text into SciTE

Started by c.haslam, 3 October

✓ Follow ing

4

Start new topic

Reply to this topic

11 posts in this topic

c.haslam Universalist



Active Members **O** 3 348 posts

Posted 3 October · Report post

I am w orking on a script that, amongst other things, will insert a line of text into a .au3 file open in <a>SciTE -- at a line specified by a user.

The GUI of my script instructs the user to open the file in SciTE, position the cursor on his chosen line, and then press a key to insert the text, or press Esc to return to my script's GUI.

My question is: w hat key does SciTE not already use that I can use for this purpose?

The code below fails because Ctrl_Ins causes the mouse w heel to zoom.

Or is there a way I can have the user double-click to have the text inserted?

Func InsertEnableOrDisable(\$filspc, ByRef \$hDLL, \$enableOrDisable)

2015-10-29 12:48 1 of 7

```
; title may have an * in it so can't
just use WinWaitActive with timeout
argument
    While True
        Ιf
WinWaitActive($filspc,'',10)<>0 Then ;
didn't time out
            Local $title =
WinGetTitle('[ACTIVE]')
StringInStr($title, 'SciTE') Then
                ExitLoop
            EndIf
        EndIf
        If MsgBox(4,'','Waiting for
'&$filspc&' to be activated in SciTE.
Wait longer?')=7 Then ; yes/no no
            Return
        EndIf
    WEnd
    If $hDLL=-1 Then
        $hDLL = DllOpen("user32.dll")
    EndIf
    while True
        If IsPressed('11', $hDLL) And
 IsPressed('2D', $hDLL) Then ; Ctrl and
Ins keys
            Send('{HOME}{HOME}',0)
            Local $homeX =
(WinGetCaretPos())[0]
            Cand('IFNDL' O)
 Quote
        Edit
                                          ××
```

...chris

Jos Je maintiendrai



Developers Developer **O** 644 24,279 posts Posted 4 October · Report post

I would use the <u>SciTE</u> Director interface with a script like this:

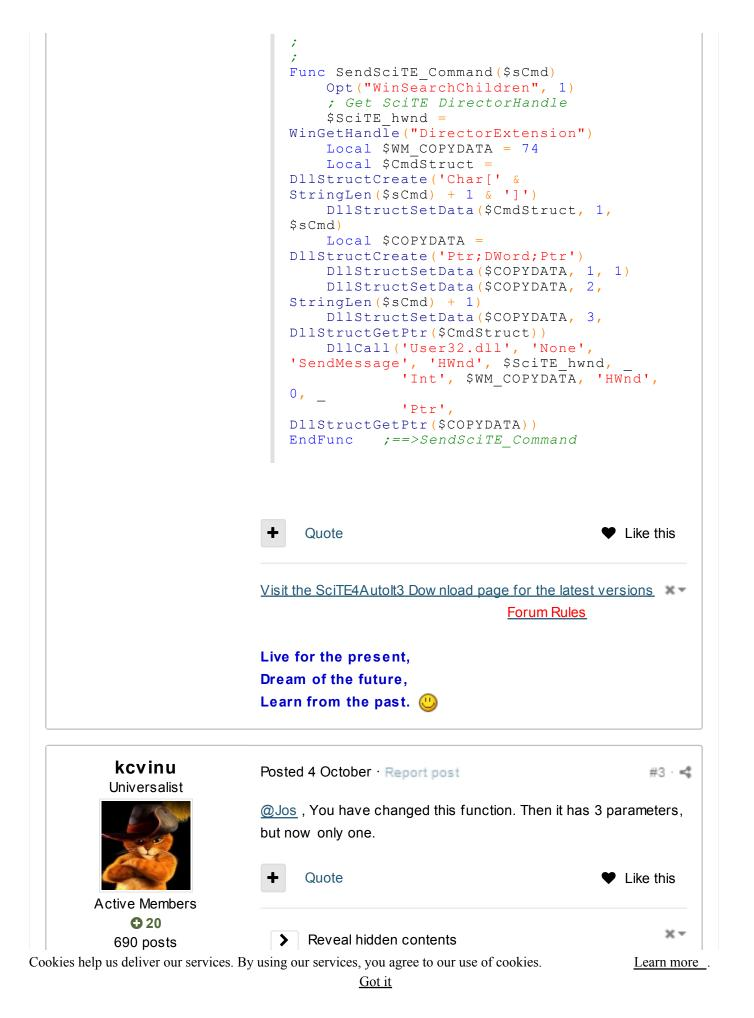
```
$Input File="D:\test\test.txt"
text = \overline{this} is the new text."
$Input File2=StringReplace($Input File,"\
","\\")
Line=3
$Column=10
SendSciTE Command('open:' & $Input File2)
SendSciTE_Command("goto:" & $Line & ":"
```

Cookies help us deliver our services. By using our services, you agree to our use of cookies.

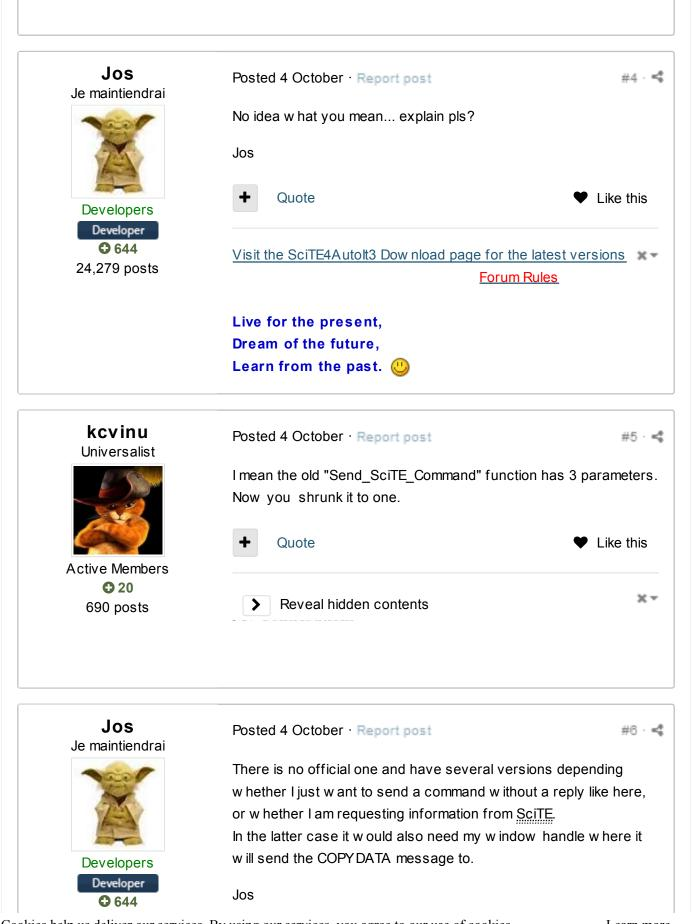
Learn more .

#2 · 🔩

Got it

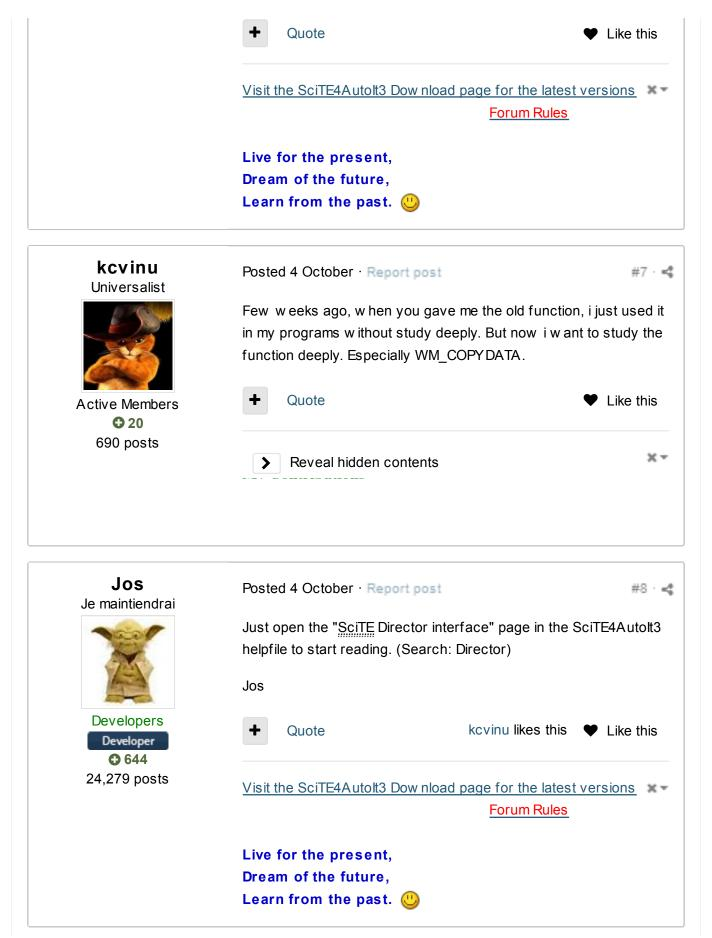


3 of 7 2015-10-29 12:48



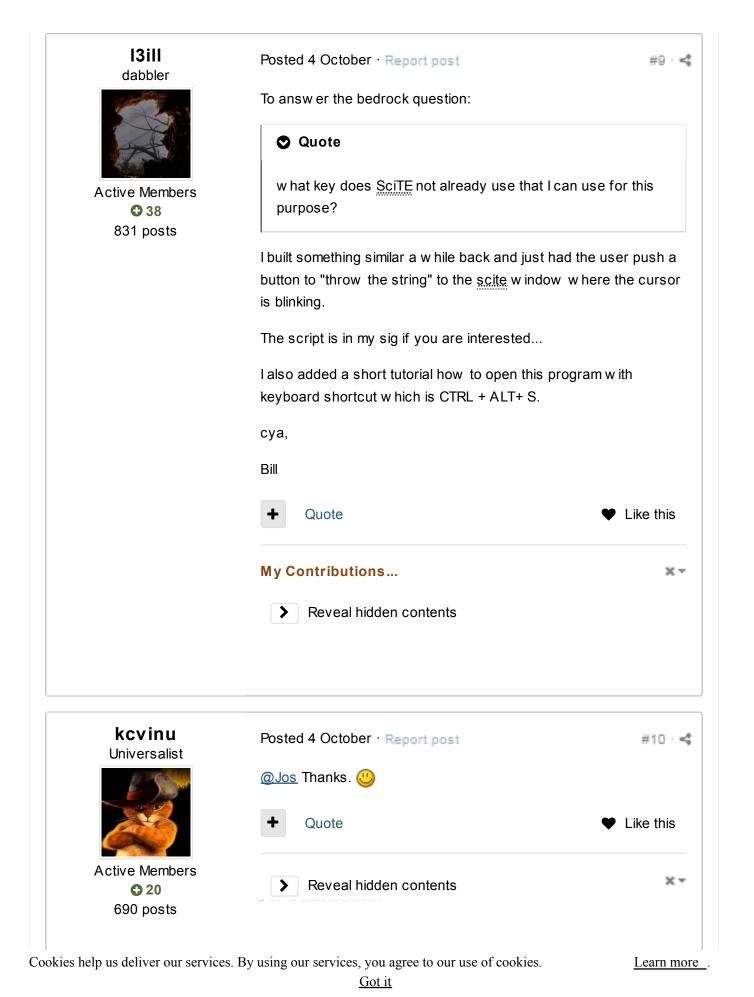
Cookies help us deliver our services. By using our services, you agree to our use of cookies.

Learn more

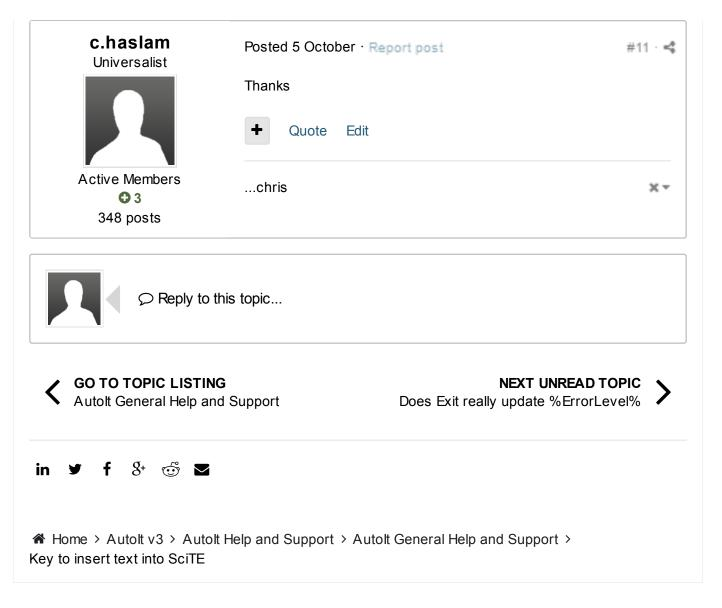


Cookies help us deliver our services. By using our services, you agree to our use of cookies.

Learn more .



6 of 7 2015-10-29 12:48



Theme ▼ Privacy Policy Contact Us

Community Software by Invision Power Services, Inc.

Cookies help us deliver our services. By using our services, you agree to our use of cookies.

<u>Got it</u>

Learn more .